AFZ PROJECT: BUSHFIRE CONTROL - WARRIOR FZ MANUAL SHUTTER **TEMPLATE**



ATTENTION: TECHNICAL REQUIREMENTS FOR THIS PROJECT



No	DESCRIPTION	REQUIREMENT	RESPONSIBILITY
1	WORKS DONE BY OTHERS	ALL DETAILS PERTAINING TO WORK BY OTHERS IS AN ADVISEMENT ONLY AND IT IS THE RESPONSIBILITY OF THE SUPPLIER AND INSTALLER OF THE ITEM/S TO CONFIRM COMPLIANCE TO ITS SUITABILITY FOR THE PURPOSE AND TO CERTIFY ITS COMPLIANCE TO THE REQUIRED FRL TO THE SATISFACTION OF THE FE OR CERTIFIER.	BUILDER, ARCHITECT, OTHER TRADES
2	SHOP DRAWINGS	APPROVAL OF SHOP DRAWINGS (SIGNITURE AND DATE) IS REQUIRED TO BE RETURNED TO BUSHFIRE CONTROL BEFORE MANUFACTURE CAN COMMENCE.	BUILDER, ARCHITECT
3	DELIVERIES TO SITE	IF REQD, FORKLIFT TO BE MADE AVAILABLE.	BUILDER
4		IF REQD, CRANE SHALL BE AVAILABLE TO BUSHFIRE CONTROL AT AGREED TIME OF DELIVERY. IF THIS IS NOT AVAILABLE, THIS MAY INCUR EXTRA CHARGES.	BUILDER
5	STORAGE	SUFFICIENT CLEAR FLOOR SPACE TO BE MADE AVAILABLE IMMEDIATELY ADJACENT TO EACH INSTALLATION LOCATION.	BUILDER
6	ACCESS TO WORKFACE (INSTALLATION)	ADEQUATE WORKING AREA REQD., MIN 500mm FROM SYSTEM TO STRUCTURE IS IDEAL. SUBJECT TO SITE CONDITIONS.	BUILDER
7	POSSIBLE OBSTRUCTIONS (WHERE PRESENT)	THERE MUST NOT BE ANYTHING INTERFERING WITH THE OPERATION OF SHUTTER IN ANY WAY. MIN. 100mm FROM SYSTEM TO ANY POSSIBLE OBSTRUCTION TO DROP LINE OF BOTTOM BAR IS IDEAL.	BUILDER
8	ACCESS PANELS (INSTALATION WITHIN CEILING CAVITY)	450X450 NOM. ACCESS PANELS TO BE PROVIDED AT THE NOMINATED LOCATION OF SHUTTER CONTROLLER. MAY NOT BE REQD. WHERE REMOVABLE GRID CEILING ALLOWS FOR CLEAR ACCESS TO SHUTTER CONTROLLERS.	BUILDER, CEILING CONTRACTOR
9	POWER REQUIREMENTS	FOR ALL MOTORISED SHUTTERS, A 240 VOLT 10 AMP GPO TO BE LOCATED WITHIN 1 METRE OF SHUTTER HEAD BOX ON MOTOR SIDE. RUNNING OF POWER CABLE THROUGH WALL AND ALL ASSOCIATED FLASHING/WATERPROOFING BY OTHERS.	BUILDER, ELECTRICAL
10	ACTIVATION	MOTORISED SHUTTER ARE ACTIVATED MANUALLY VIA A CONTROL SWITCH. CONTROL SWITCH TO BE LOCATED ON INTERNAL AND EXTERNAL FACE OF WALL ADJACENT TO SHUTTER SYSTEM. RUNNING OF CABLES THROUGH WALL AND ALL ASSOCIATED FLASHING/WATERPROOFING BY OTHERS. WINDOWSHIELD ARE MANUALLY RELEASED BY HAND BY UNTIEING CABLE.	BUSHFIRE CONTROL, BUILDER
11	CERTIFICATON	WITNESS TESTING, FINAL COMMISSIONING & HANDOVER	BUSHFIRE CONTROL

Sheet List Table			
SHEET NUMBER	SHEET DESCRIPTION	REV	
00 - SPECIFICATIO	NS		
0001	COVER SHEET	Α	
01 - WARRIOR FZ	MANUAL SHUTTERS	•	
0101	FRONT ELEVATION	Α	
0102	CLOSEUP DETAIL	Α	

THIS DRAWING IS COPYRIGHT AND THE PROPERTY OF THE AUTHOR, AND MUST NOT BE RETAINED, COPIED OR USED WITHOUT THE AUTHORITY OF BUSHFIRE CONTROL PTY. LTD. DO NOT SCALE FROM DRAWING, USE PROVIDED DIMENSIONS ONLY.
ALL DISCREPENCIES MUST BE BROUGHT TO THE ATTENTION OF AUTHOR. SMOKE CONTROL SYSTEMS DO NOT TAKE RESPONSIBILITY OF MEASUREMENTS

φ ^λ	CHK	REASON	DATE
A	AC	RELEASED	27/08/2020

DISCLAIMER

INFORMATION GIVEN IN WARRIORWINDOWS.COM.AU AND PUBLICATIONS FOR DOWNLOAD ARE GIVEN TO THE BEST OF OUR KNOWLEDGE AND IN GOOD FAITH. BUSHFIRE CONTROL IS NOT RESPONSIBLE IF RECIPIENTS OF TEST REPORTS, ASSESSMENTS OR LITERATURE MISINTERPRET THE CONTENTS AND WRONGLY USE PRODUCTS BASED ON THOSE MISINTERPRETATIONS. NO LIABILITY IS ACCEPTED FOR ERROR OMISSIONS IN THIS WEB SITE OR OUR DOCUMENTS. IN THE INTERESTS OF IMPROVEMENTS AND CONTINUED DEVELOPMENT BUSHFIRE CONTROL RESERVES THE RIGHT TO CHANGE

INFORMATION COPY ONLY



WWW.BUSHFIRECONTROL.COM.AU

ABN 92 623 863 810 20 GEORGE YOUNG STREET **AUBURN, NSW 2144**

FAX: (02) 9681 1600

SCS/BC - WS TEMP BUSHFIRE CONTROL - WARRIOR FZ MANUAL SHUTTER TEMPLATE

CLIENT

COVER SHEET

SUB SET (CATEGORY)

00 - SPECIFICATIONS

DRAWING NUMBER

SCS/BC - WS TEMP-0001 A

DRAWN BY ISSUE STATUS: ISHTIAQUE ALAM INFORMATION ONLY START DATE 20/07/2020

SCALE AS SHOWN <<< 594mm

REV

PRODUCT SPECIFICATIONS						
SYSTEM	COMPONENT	MATERIALS	FRL	FRL COLOUR/FINISH		
WANDAL SHOTTLIX		WILL COME IN RAW GALVANISED FINISH IF COLOUR IS NOT PROVIDED BY CLIENT				
MANUAL SHUTTER	SIDE GUIDES	GALVANISED STEEL	BAL FZ AS1530.8.2	SIDE GUIDES	NON-STANDARD COLOURS OR GRADES WILL INCUR AN EXTRA CHARGE UNLESS STATED OR AGREED UPON OTHERWISE	
WARRIOR FZ	HEAD BOX & BOTTOM BAR	GALVANISED STEEL	DAL E7	HEAD BOX	POWDER COATING TO DULUX DURALLOY COLOURS IS INCLUDED. OTH	

FRONT ELEVATION - VIEW FROM OUTSIDE WARRIOR FZ MANUAL SHUTTERS OVER WINDOW SCALE 1:10 @ A2

FRONT ELEVATION - VIEW FROM OUTSIDE WARRIOR FZ MANUAL SHUTTERS OVER DOOR SCALE 1:10 @ A2

NOTES:

THIS DRAWING IS COPYRIGHT AND THE PROPERTY OF THE AUTHOR, AND MUST NOT BE RETAINED, COPIED OR USED WITHOUT THE AUTHORITY OF BUSHFIRE CONTROL PTY. LTD. DO NOT SCALE FROM DRAWING, USE PROVIDED DIMENSIONS ONLY.
ALL DISCREPENCIES MUST BE BROUGHT TO THE ATTENTION OF AUTHOR.

SMOKE CONTROL SYSTEMS DO NOT TAKE RESPONSIBILITY OF MEASUREMENTS

76/2	CHK	REASON	DATE
Α	AC	RELEASED	27/08/2020

DISCLAIMER

INFORMATION GIVEN IN WARRIORWINDOWS.COM.AU AND PUBLICATIONS FOR DOWNLOAD ARE GIVEN TO THE BEST OF OUR KNOWLEDGE AND IN GOOD FAITH. BUSHFIRE CONTROL IS NOT RESPONSIBLE IF RECIPIENTS OF TEST REPORTS, ASSESSMENTS OR LITERATURE MISINTERPRET THE CONTENTS AND WRONGLY USE PRODUCTS BASED ON THOSE MISINTERPRETATIONS. NO LIABILITY IS ACCEPTED FOR ERROR OMISSIONS IN THIS WEB SITE OR OUR DOCUMENTS. IN THE INTERESTS OF IMPROVEMENTS AND CONTINUED DEVELOPMENT BUSHFIRE CONTROL RESERVES THE RIGHT TO CHANGE

INFORMATION COPY ONLY



WWW.BUSHFIRECONTROL.COM.AU

ABN 92 623 863 810 20 GEORGE YOUNG STREET AUBURN, NSW 2144

SCS/BC - WS TEMP

EMAIL: INFO@BUSHFIRECONTROL.COM.AU FREE CALL: 1800 218 258 FAX: (02) 9681 1600

BUSHFIRE CONTROL - WARRIOR FZ MANUAL

SHUTTER TEMPLATE

CLIENT

PROJECT

FRONT ELEVATION

SUB SET (CATEGORY)

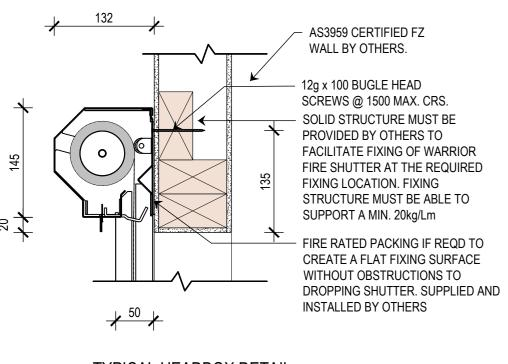
01 - WARRIOR FZ MANUAL SHUTTERS

DRAWING NUMBER

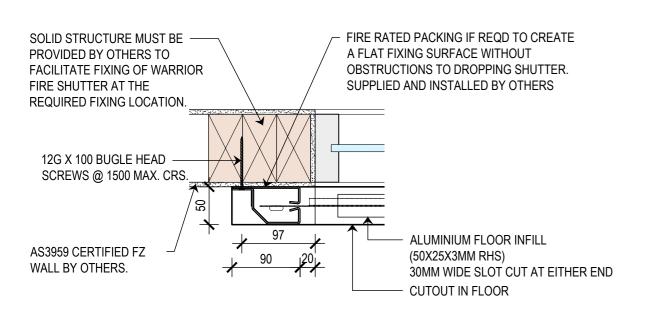
SCS/BC - WS TEMP-0101 A

DRAWN BY ISSUE STATUS: ISHTIAQUE ALAM INFORMATION ONLY START DATE SCALE 20/07/2020 AS SHOWN

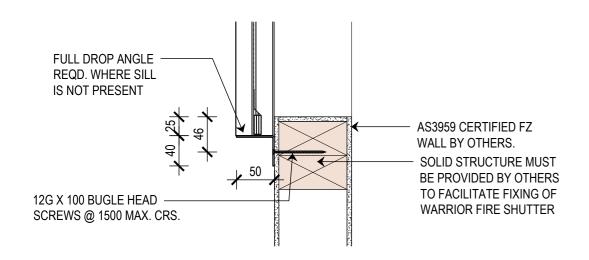
<<< 594mm



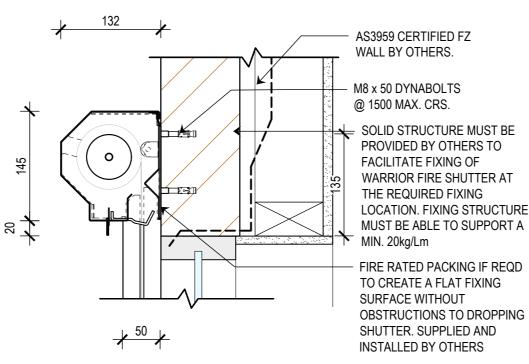




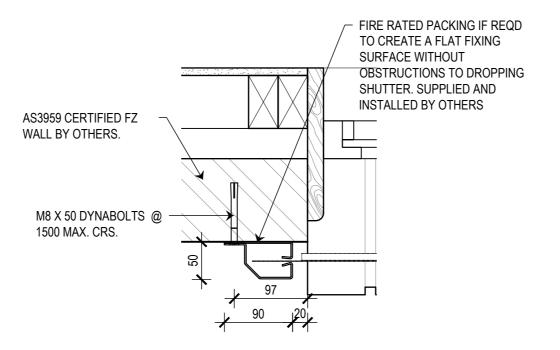




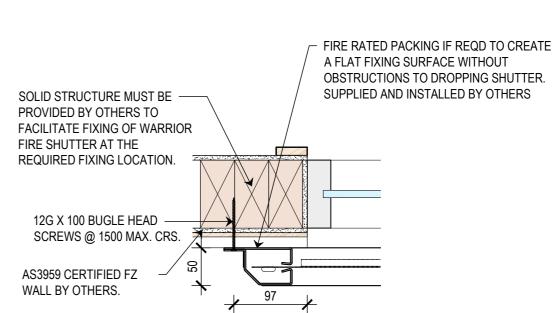




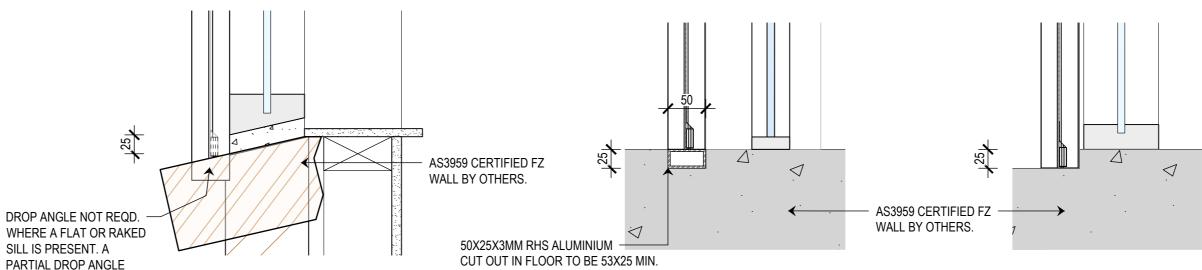
TYPICAL HEADBOX DETAIL MASONRY WALL STRUCTURE



TYPICAL SIDE GUIDE DETAIL MASONRY WALL STRUCTURE SCALE 1:10 @ A2



TYPICAL SIDE GUIDE DETAIL WEATHERBOARD WALL STRUCTURE SCALE 1:10 @ A2



OPTION 1

TYPICAL WINDOW RAKE SILL DETAIL MASONRY WALL STRUCTURE SCALE 1:10 @ A2

MAY BE SUPPLIED.

TYPICAL DOOR SILL DETAIL MASONRY FLOOR STRUCTURE SCALE 1:10 @ A2

AC RELEASED SCREWS @ 1500 MAX. CRS. SOLID STRUCTURE MUST BE PROVIDED BY OTHERS TO **FACILITATE FIXING OF WARRIOR** FIRE SHUTTER AT THE REQUIRED

FIRE RATED PACKING IF REQD TO CREATE A FLAT FIXING SURFACE WITHOUT OBSTRUCTIONS TO DROPPING SHUTTER. SUPPLIED AND INSTALLED BY OTHERS

AS3959 CERTIFIED FZ

12g x 100 BUGLE HEAD

FIXING LOCATION. FIXING

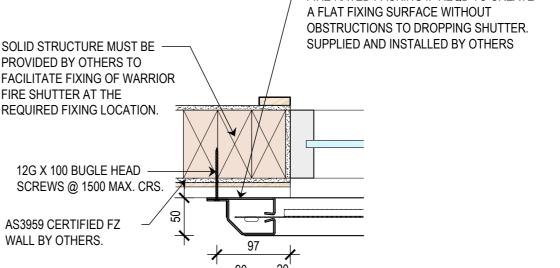
SUPPORT A MIN. 20kg/Lm

STRUCTURE MUST BE ABLE TO

WALL BY OTHERS.

132

TYPICAL HEADBOX DETAIL WEATHERBOARD WALL STRUCTURE SCALE 1:10 @ A2



DISCLAIMER

THIS DRAWING IS COPYRIGHT AND THE PROPERTY OF THE AUTHOR, AND MUST NOT BE RETAINED, COPIED OR USED WITHOUT THE AUTHORITY OF BUSHFIRE CONTROL PTY, LT DO NOT SCALE FROM DRAWING, USE PROVIDED DIMENSIONS ONLY.
ALL DISCREPENCIES MUST BE BROUGHT TO THE ATTENTION OF AUTHOR. SMOKE CONTROL SYSTEMS DO NOT TAKE RESPONSIBILITY OF MEASUREMENTS

REASON

DATE

27/08/2020

INFORMATION GIVEN IN WARRIORWINDOWS.COM.AU AND PUBLICATIONS FOR DOWNLOAD ARE GIVEN TO THE BEST OF OUR KNOWLEDGE AND IN GOOD FAITH. BUSHFIRE CONTROL IS NOT RESPONSIBLE IF RECIPIENTS OF TEST REPORTS ASSESSMENTS OR LITERATURE MISINTERPRET THE CONTENTS AND WRONGLY USE PRODUCTS BASED ON THOSE MISINTERPRETATIONS. NO LIABILITY IS ACCEPTED FOR ERROR OMISSIONS IN THIS WEB SITE OR OUR DOCUMENTS. IN THE INTERESTS OF IMPROVEMENTS AND CONTINUED DEVELOPMENT BUSHFIRE CONTROL RESERVES THE RIGHT TO CHANGE SPECIFICATION WITHOUT NOTICE.

INFORMATION COPY ONLY



WWW.BUSHFIRECONTROL.COM.AU

ABN 92 623 863 810 20 GEORGE YOUNG STREET **AUBURN, NSW 2144**

EMAIL: INFO@BUSHFIRECONTROL.COM.AU FREE CALL: 1800 218 258 FAX: (02) 9681 1600

SCS/BC - WS TEMP BUSHFIRE CONTROL - WARRIOR FZ MANUAL SHUTTER TEMPLATE

CLIENT

PROJECT

CLOSEUP DETAIL

SUB SET (CATEGORY) 01 - WARRIOR FZ MANUAL SHUTTERS

DRAWING NUMBER

OPTION 2

SCS/BC - WS TEMP-0102 A

DRAWN BY ISSUE STATUS: INFORMATION ONLY ISHTIAQUE ALAM START DATE SCALE 20/07/2020 AS SHOWN

<<< 594mm

M